847-662-7722 • Fax 847-662-7744 • www.realwheels.com

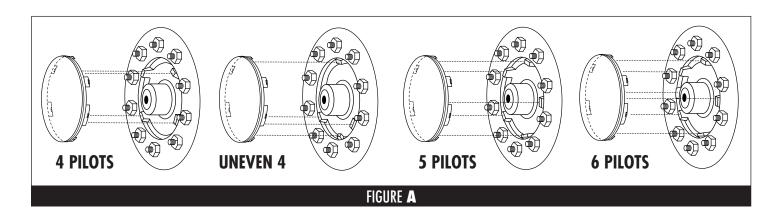
INSTALLATION QUESTIONS? CALL 1-800-982-1180

Patented Universal Slotted Baby Moon Cover For Front Wheels With 4, 5 or 6 Pilots — Hub Or Stud Piloted!

VERY IMPORTANT!


Read And Understand These Steps Before Installation.

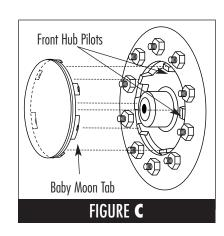
Easy And Secure Installation



Step 1.

Hold the baby moon up to the front hub and rotate the baby moon until all the hub pilots line up with the cutout areas of the baby moon.





Step 2.

Get one side started, then using your fist, pound it in on the other side towards the edge of the baby moon.

Note: To make the baby moon fit tighter, simply bend a couple of the baby moon tabs outward.

